
Shredding



APPLICATION


For waste wood, packaging materials, film, plastic, paper, textiles, domestic and commercial waste, production waste, either as bulk material or bales respectively.




VAZ 2000-2500

SINGLE-SHAFT SHREDDER FROM OUR HEAVY-DUTY SERIES:

- > 640 mm rotor diameter
- > Shredding to particle size of approx. 10-250 mm, acc. to preference
- > Capacity up to 25 tons
- > Hydraulic feeding ram
- > Multiple protection against tramp material







DRIVE VERSION, STANDARD

Tried and tested shredder for single-stage shredding with a constant rotor speed of 150 rpm. Main drive via e-motor, cardan shaft, hydraulic coupling and gears.

DRIVE VERSION, DIRECT

Extremely powerful shredder for re-shredding with a constant rotor speed of approx. 410 rpm. Main drive via e-motor, hydraulic coupling and belt drive with electronically monitored sliding hub.

DRIVE VERSION, HITORC

Shredder for single-stage shredding with a variable rotor speed of approx. 0-360 (410) rpm with energy saving HiTorc drive. The automatic speed controller allows the rotor to turn quickly when the materials are easy to shred and more slowly with a high torque when processing tougher materials. Thus, single-stage shredders enable an up to 70 % higher capacity in most applications, while the HiTorc drive enables energy savings of up to 60 %.

Shredding





THE ORIGINAL

Profiled rotor with toothed counter knives - a VECOPLAN development. A choice of 40, 60, 80 or 140 mm cutting crowns or flat cutters. Depending on the size, available with variable number of cutters, from a single row up to four rows.

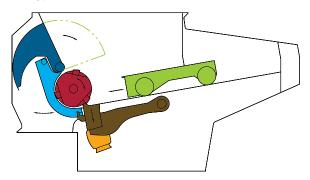
APPLICATION EXAMPLE

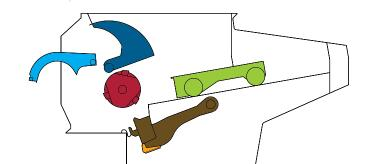
Two re-shredders producing RDF (refuse derived fuel) from manufacturing and commercial waste.

SCHEMATIC DIAGRAM

The diagrams show the function of a single-shaft shredder with hydraulic feeding ram, optional air-spring supported counter knife "Flipper", bridge breaker and swing-out screen.

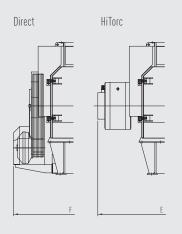
Working position

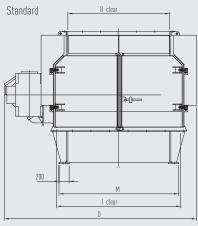


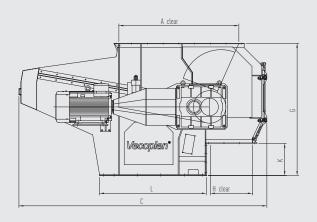


VAZ 2000-2500

DRIVE VERSION







DIMENSIONS	Infeed opening		Overall dimensions					Material outlet			Machine stand		Max. weight
	Α	В	С	D	E	F	G	Н	I	K	L	М	
	Length	Width	Length	Width with gears	Width with HiTorc	Width with belt drive	Height	Length	Width	Height	Length	Width	kgs
VAZ 2000 RS	1600	2000	3800			3420	2340	785	2440	595	1965	2350	16.200
VAZ 2000 M	2000		4880	3780	3680		2600	825		635	2100		19.000
VAZ 2000 L	2500		5900				2670			675	2500		21.000
VAZ 2500 RS	1600	2492	3800		4170	4030	2340	785	2932	595	1965	2842	17.500
VAZ 2500 M	2000		4880	/ 270			2600	025		635	2100		21.500
VAZ 2500 L	2500		5900	4270			2670	825		675	2500		23.500

Subject to technical changes without notice / Detailed dimension drawings and load data available on request / Dated: 07/2011

Not available